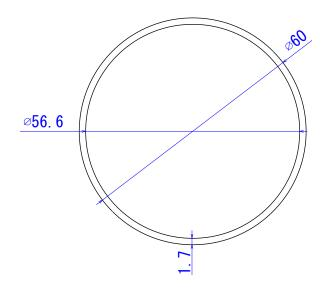
Koshi batten detail

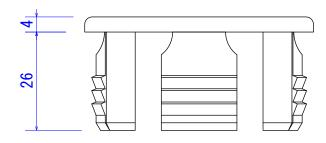
Profile: Round 60

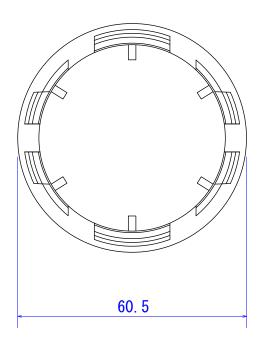
Weight: 0.841 kg/m Batten thickness: 1.7mm End cap thickness: 4.0mm End cap: Coloured ABS plastic



End Caps | Screw fix or apply exterior grade adhesive (Sikaflex) to secure cap to batten.

Endcap detail 🔨





Yarraville VIC 3013

www.covet.com.au

			Product Name				Project Name	Date	Page	Scale	Projection
3			KOSHI ROUND 60MM					07/2021	1 of 2	1:1	♦ □
2		Never strike extrusion directly with a hammer or rubber mallet. Use a pine plank between the tool and the extrusion to avoid surface damage or denting.	Approval	Check	Drawing	Design	COVOT	Covet International 27 / 131 Hyde St Yarraville VIC 3013		T +613 9398 8128 info@covet.com.au	
Λ	End Caps	Screw fix or apply exterior grade adhesive (Sikaflex) to secure cap to batten.					COVEL				

Koshi Batten Installation Guide 🛕 🛕



- Aluminium can be damaged if mishandled. Never strike directly with a hammer or rubber mallet. Use a pine plank between the striking rubber mallet and the extrusion to avoid surface damage or denting.
- Cut aluminium with a drop saw using an aluminium blade.
- Always cap ends of extrusions with supplied end caps or a flashing to avoid moisture ingress.
- Metal end caps (painted) must be screwed to the extrusion.

Screw fix or apply exterior grade adhesive (Sikaflex) to secure cap to batten.

End Caps

- All end caps can only be applied to straight 90 degree cuts. They cannot be applied to angle end cuts.
- Ensure appropriate screws are used to suit the substrate you are fastening to. It is important to use stainless steel or bi-metal screws for all metal surfaces impacted when fastening (i.e. furring channels, top hats, steel frames). This will prevent galvanic reaction between the screw/substrate and aluminium extrusion.
- Fasten at maximum 1 metre spans. Please contact Covet for further information.

		Product Name				Project Name	Date	Page	Scale	Projection
3		KOSHI ROUND					07/2021	2 of 2		♦ □
<u></u>	Never strike extrusion directly with a hammer or rubber mallet. Use a pine plank	Approval Check Drawing Design			Design		Covet International		T +613 9398 8128	

27 / 131 Hyde St Yarraville VIC 3013 info@covet.com.au www.covet.com.au